Have Your Say Port Phillip Report Type: Form Results Summary

Report Type: Form Results Summary Date Range: 15-06-2022 - 14-07-2022 Exported: 14-07-2022 11:09:07

Closed

Events Strategy Survey 2022 <u>Events Strategy</u> 18 Contributors 20 Contributions

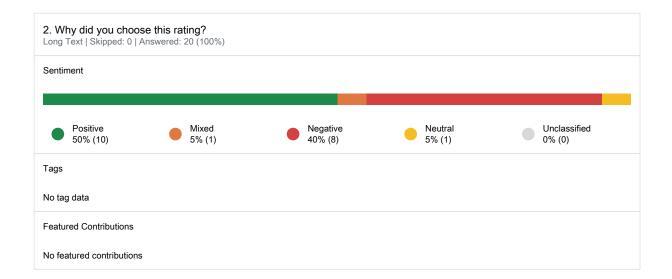
Contribution summary



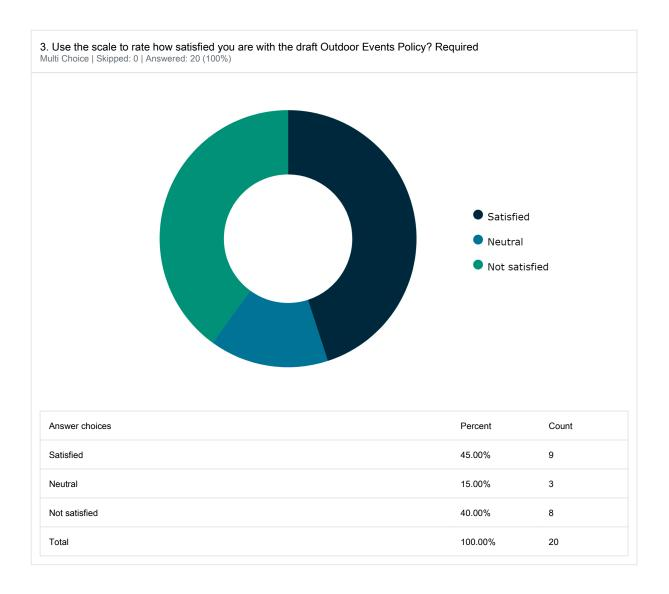


Answer choices	Percent	Count
Satisfied	50.00%	10
Neutral	20.00%	4
Not satisfied	30.00%	6
Total	100.00%	20

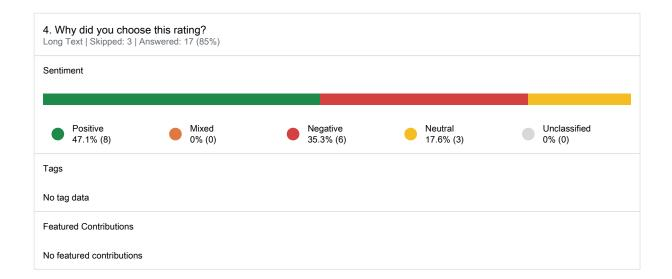




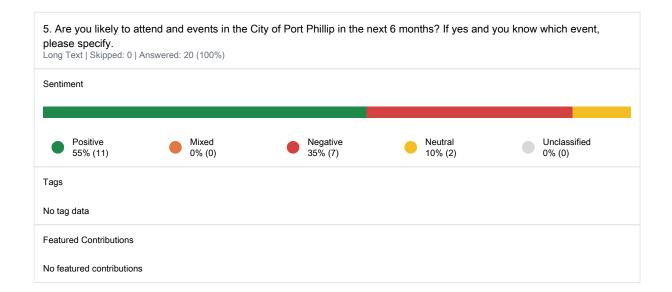








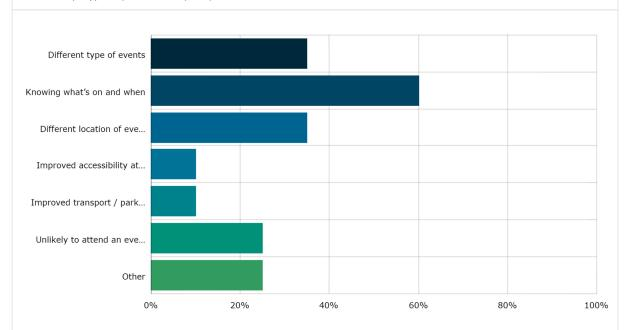






6. What would encourage you to attend more events in the City of Port Phillip in the next 6 months? (select up to two responses) Required

Multi Choice | Skipped: 0 | Answered: 20 (100%)

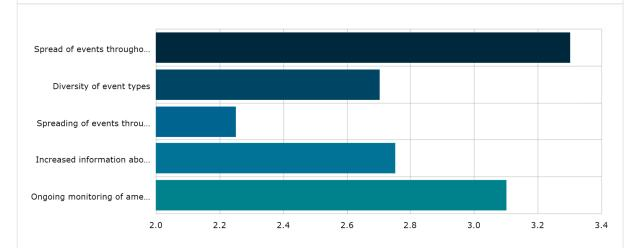


Answer choices	Percent	Count
Different type of events	35.00%	7
Knowing what's on and when	60.00%	12
Different location of events	35.00%	7
Improved accessibility at events	10.00%	2
Improved transport / parking to events	10.00%	2
Unlikely to attend an event	25.00%	5
Other	25.00%	5



7. Of the priority actions within the Events Strategy, please rank the following options from most important to least important to you Required

Ranking | Skipped: 0 | Answered: 20 (100%)

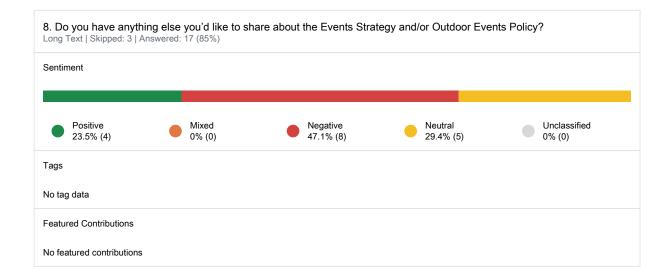


	1	2	3	4	5	Count	Score	Avg Rank
Spread of events throughout the municipality	15.79% 3	47.37% 9	10.53% 2	21.05% 4	5.26% 1	19	3.30	2.53
Diversity of event types	27.78% 5	5.56% 1	27.78% 5	16.67% 3	22.22% 4	18	2.70	3.00
Spreading of events throughout the year	0% 0	23.53% 4	29.41% 5	35.29% 6	11.76% 2	17	2.25	3.35
Increased information about what's on when	26.32% 5	15.79% 3	10.53% 2	15.79% 3	31.58% 6	19	2.75	3.11
Ongoing monitoring of amenity and event impact	38.89% 7	16.67% 3	16.67% 3	5.56% 1	22.22% 4	18	3.10	2.56

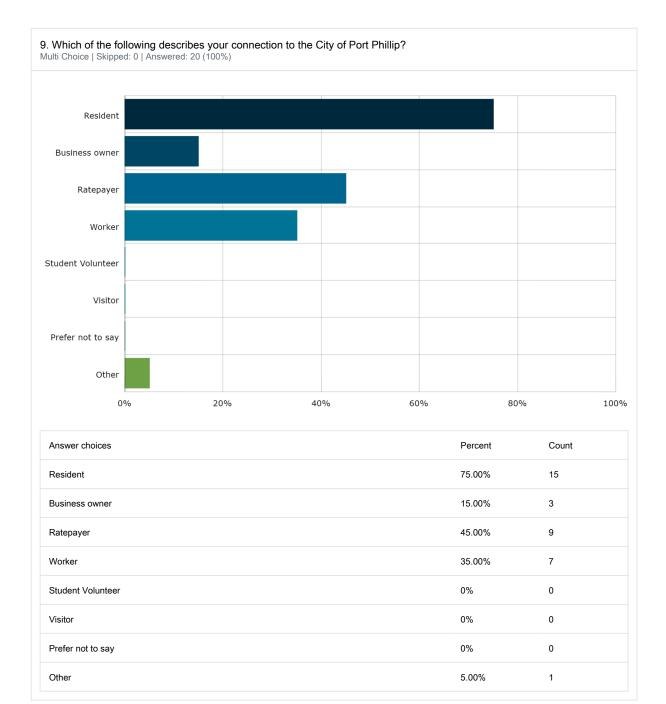
Score - Sum of the weight of each ranked position, multiplied by the response count for the position choice, divided by the total contributions. Weights are inverse to ranked positions.

Avg Rank - Sum of the ranked position of the choice, multiplied by the response count for the position choice, divided by the total 'Count' of the choice.

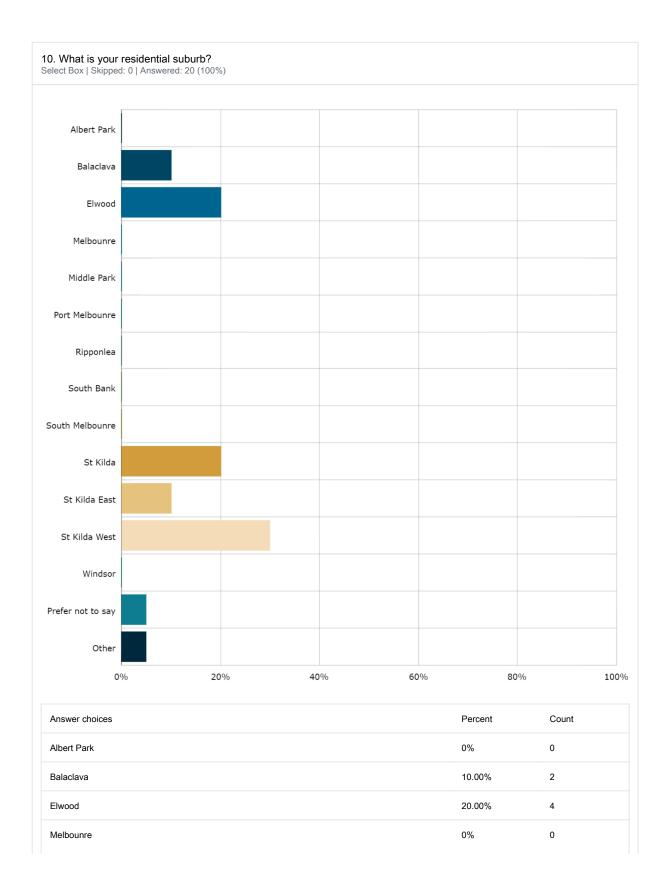












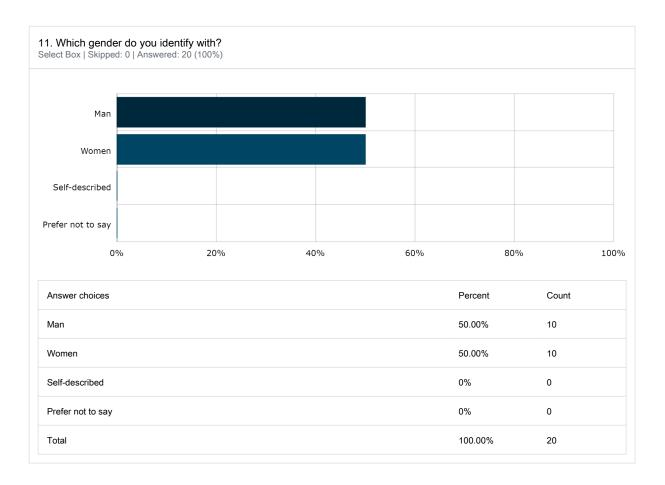


Have Your Say Port Phillip - Form Results Summary (15 Jun 2022 to 14 Jul 2022)

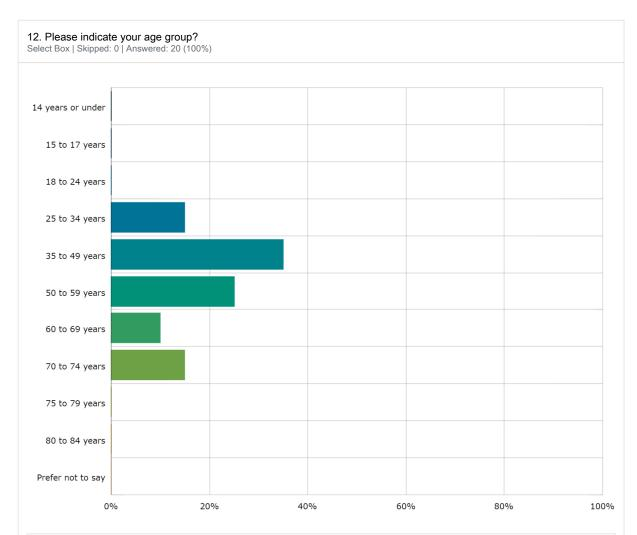
Page 10 of 16

Middle Park	0%	0
Port Melbounre	0%	0
Ripponlea	0%	0
South Bank	0%	0
South Melbounre	0%	0
St Kilda	20.00%	4
St Kilda East	10.00%	2
St Kilda West	30.00%	6
Windsor	0%	0
Prefer not to say	5.00%	1
Other	5.00%	1
Total	100.00%	20









Answer choices	Percent	Count
14 years or under	0%	0
15 to 17 years	0%	0
18 to 24 years	0%	0
25 to 34 years	15.00%	3
35 to 49 years	35.00%	7
50 to 59 years	25.00%	5
60 to 69 years	10.00%	2
70 to 74 years	15.00%	3
75 to 79 years	0%	0



80 to 84 years	0%	0
Prefer not to say	0%	0
Total	100.00%	20



